# FORMOR **PRODUCT MANUALS**

Fortune Plus Technology (Guangzhou) Limited W.www.fortune-plus.com M. 020-82226081 F. 020-82221236 GuangZhou: 1301-121,NO.2 Youli Tech Park Pan Yu GZ,China Panfu Rd, Chengxi Community, Pandong Town, Jiedong District, Jieyang City, China







# **INTRODUCTION** 2012-2020+



### **Company Introduction**

Fortune Plus Hardware is a professional OEM and ODM supplier for furniture fittings, furniture and decorative hardware globally.

Our headquarter is located in Guangzhou, the foreign trade center in China. Manufacturing unites for drawer slides and cabinet hinges are located in Jieyang City, 300 km from Guangzhou.

Since 2012, we have been dedicated in hardware designing, manufacturing and sourcing for foreign customers. We have developed our own brand FORMOR for one stop solution and space optimization for customized furniture.

We have operation offices in South Korea, India, Vietnam and Poland. With a team of energetic youth and multinational culture, we keep on creating values to our customers, looking for your cooperation.







**ONE WAY HINGE** Optional accessories Mar . 45/48/52 Hinge cup type (unit:mm / Φ:radius) Е Euro screw 06.3mm 14 mm Options of screws & dowels & hole CH-A002

Full-overlay

CH-A008





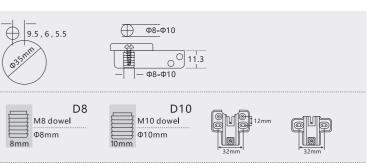
Half-overlay



### CH-A001

Material:	Cold-rolled Steel
Finish:	Nickel
Opening degree:	110°
Diameter of hinge cup:	35mm
Depth of hinge cup:	11.5mm
Range for door thickness:	14 - 20mm
Dimension of door:	3 - 7mm
Cup hole distance:	45mm/48mm/52mm










#### TWO WAY HINGE

FORMOR

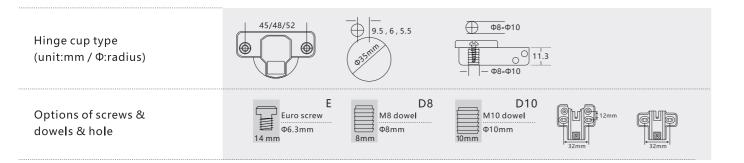
#### ONE WAY SOFT CLOSING HINGE



### **CH-B001**

Material:	Cold-rolled Steel
Finish:	Nickel
Opening degree:	110°
Diameter of hinge cup:	35mm
Depth of hinge cup:	11.5mm
Range for door thickness:	14 - 20mm
Dimension of door:	3 - 7mm
Cup hole distance:	45mm/48mm/52mm





#### **CH-B002**









**CH-B003** 

















#### **CH-D002**



### **CH-D016**

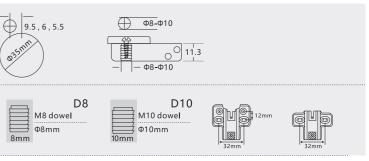




### **CH-D001**

Material:	Cold-rolled Steel
Finish:	Nickel
Opening degree:	105°
Diameter of hinge cup:	35mm
Depth of hinge cup:	11.5mm
Range for door thickness:	14 - 20mm
Dimension of door:	3 - 7mm
Cup hole distance:	45mm/48mm/52mm









#### ONE WAY SOFT CLOSING HINGE

FORMOR

#### ONE WAY SOFT CLOSING HINGE



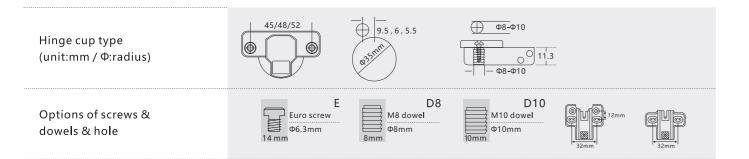
#### **Optional accessories**



### **CH-D022**

Material:	Cold-rolled Steel
Finish:	Nickel
Opening degree:	105°
Diameter of hinge cup:	35mm
Depth of hinge cup:	11.5mm
Range for door thickness:	14 - 20mm
Dimension of door:	3 - 7mm
Cup hole distance:	45mm/48mm/52mm





#### **CH-D005**





#### **CH-D006**













#### **CH-C017**



### **CH-C019**





Full-overlay

Half-overlay



### **CH-C020**

Material:	Cold-rolled Steel
Finish:	Nickel
Opening degree:	105°
Diameter of hinge cup:	35mm
Depth of hinge cup:	11.5mm
Range for door thickness:	14 - 20mm
Dimension of door:	3 - 7mm
Cup hole distance:	45mm/48mm/52mm










#### ONE WAY SOFT CLOSING HINGE

FORMOR

#### TWO WAY SOFT CLOSING HINGE



#### Optional accessories



### **CH-C016**

Material:	Cold-rolled Steel
Finish:	Nickel
Opening degree:	105°
Diameter of hinge cup:	35mm
Depth of hinge cup:	11.5mm
Range for door thickness:	14 - 20mm
Dimension of door:	3 - 7mm
Cup hole distance:	45mm/48mm/52mm






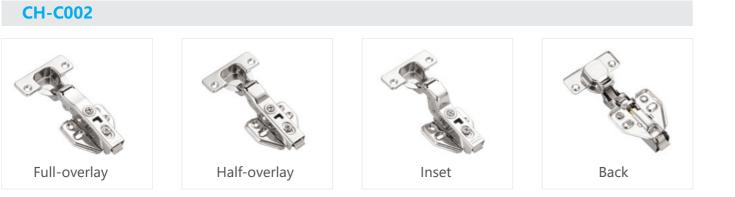
#### **CH-C001**













#### **CH-K203**



### **CH-K204**





Half-overlay



Material:	Cold-rolled Steel
Finish:	Nickel
Opening degree:	100°
Diameter of hinge cup:	35mm
Depth of hinge cup:	11.5mm
Range for door thickness:	14 - 20mm
Dimension of door:	3 - 7mm
Cup hole distance:	45mm/48mm/52mm











#### ONE WAY 3D SOFT CLOSING HINGE

FORMOR

#### ONE WAY 3D SOFT CLOSING HINGE



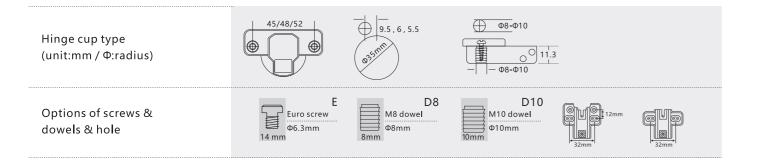
#### Optional accessories




### **CH-E004**

Material:	Cold-rolled Steel
Finish:	Nickel
Opening degree:	105°
Diameter of hinge cup:	35mm
Depth of hinge cup:	11.5mm
Range for door thickness:	14 - 20mm
Dimension of door:	3 - 7mm
Cup hole distance:	45mm/48mm/52mm








## **CH-E007**

Material:	Cold-rolled Steel
Finish:	Nickel
Opening degree:	105°
Diameter of hinge cup:	35mm
Depth of hinge cup:	11.5mm
Range for door thickness:	14 - 20mm
Dimension of door:	3 - 7mm
Cup hole distance:	45mm/48mm/52mm





Options of screws dowels & hole E Euro screw  $\Phi_{6.3mm}$ 



Optional accessories

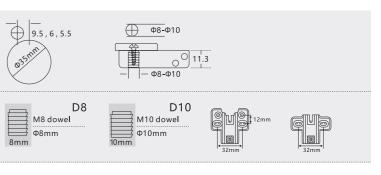




### **CH-E001**

Material:	Cold-rolled Steel
Finish:	Nickel
Opening degree:	105°
Depth of hinge cup:	10.5mm
Range for door thickness:	19 - 24mm
Dimension of door:	3 - 7mm





### **CH-E002**

Material:	Cold-rolled Steel
Finish:	Nickel
Opening degree:	105°
Depth of hinge cup:	10.5mm
Range for door thickness:	19 - 24mm
Dimension of door:	3 - 7mm







#### ONE WAY 3D SOFT CLOSING HINGE





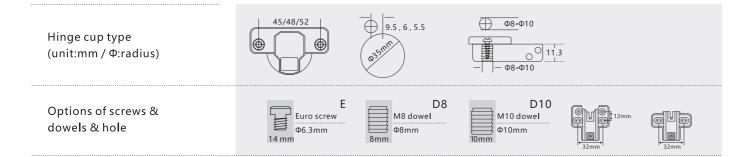
#### Optional accessories




### **CH-E005**

Material:	Cold-rolled Steel
Finish:	Nickel
Opening degree:	105°
Diameter of hinge cup:	35mm
Depth of hinge cup:	11.5mm
Range for door thickness:	14 - 20mm
Dimension of door:	3 - 7mm
Cup hole distance:	45mm/48mm/52mm







Optional accessories



### **CH-E006**

Material:	Cold-rolled Steel
Finish:	Nickel
Opening degree:	105°
Diameter of hinge cup:	35mm
Depth of hinge cup:	11.5mm
Range for door thickness:	14 - 20mm
Dimension of door:	3 - 7mm
Cup hole distance:	45mm/48mm/52mm





#### ONE WAY STAINLESS STEEL SOFT CLOSING HINGE

FORROR

#### ONE WAY STAINLESS STEEL SOFT CLOSING HINGE



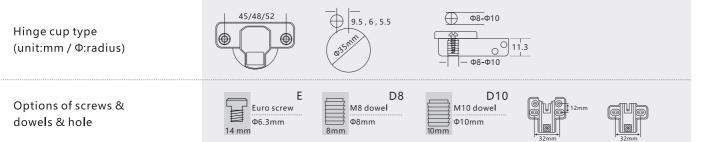
#### **Optional accessories**



### **CH-S005**

Material:	Stainless Steel 201
Finish:	Nickel
Opening degree:	105°
Diameter of hinge cup:	35mm
Depth of hinge cup:	11.5mm
Range for door thickness:	14 - 20mm
Dimension of door:	3 - 7mm
Cup hole distance:	45mm/48mm/52mm





#### **CH-S006**

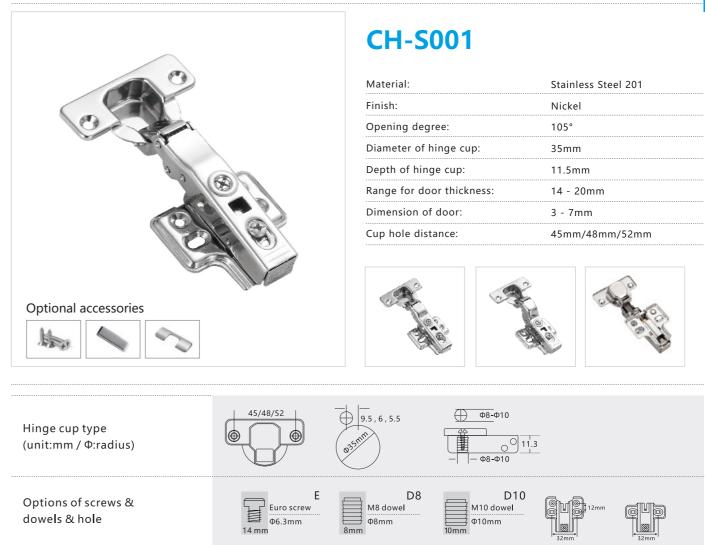













**CH-S002** 



#### CH-S003 (Stainless Steel 304)





Half-overlay



Half-overlay

**CH-S011** 



Material:	Stainless Steel 201
Finish:	Nickel
Opening degree:	105°
Diameter of hinge cup:	35mm
Depth of hinge cup:	11.5mm
Range for door thickness:	14 - 20mm
Dimension of door:	3 - 7mm
Cup hole distance:	45mm/48mm/52mm











#### CORNER HINGE

FORMOR

#### CORNER HINGE



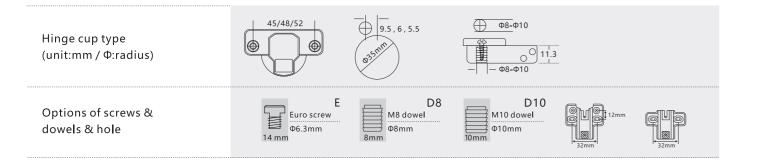
#### Optional accessories



### **CH-I001**

Material:	Cold-rolled Steel
Finish:	Nickel
Opening degree:	30°
Diameter of hinge cup:	35mm
Depth of hinge cup:	11.5mm
Range for door thickness:	14 - 20mm
Dimension of door:	3 - 7mm
Cup hole distance:	45mm/48mm/52mm







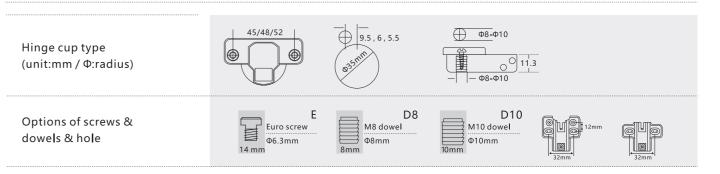
#### Optional accessories

## CH-I201

Cold-rolled Steel
Nickel
30°
35mm
11.5mm
14 - 20mm
3 - 7mm
45mm/48mm/52mm









Optional accessories





### **CH-I003**

Material:	Cold-rolled Steel
Finish:	Nickel
Opening degree:	45°
Diameter of hinge cup:	35mm
Depth of hinge cup:	11.5mm
Range for door thickness:	14 - 20mm
Dimension of door:	3 - 7mm
Cup hole distance:	45mm/48mm/52mm







### CH-1006

Material:	Cold-rolled Steel
Finish:	Nickel
Opening degree:	45°
Diameter of hinge cup:	35mm
Depth of hinge cup:	11.5mm
Range for door thickness:	14 - 20mm
Dimension of door:	3 - 7mm
Cup hole distance:	45mm/48mm/52mm







#### CORNER HINGE



#### **CORNER HINGE**



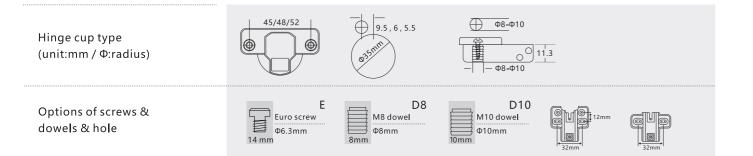
### Optional accessories




### **CH-1005**

Material:	Cold-rolled Steel
Finish:	Nickel
Opening degree:	90°
Diameter of hinge cup:	35mm
Depth of hinge cup:	11.5mm
Range for door thickness:	14 - 20mm
Dimension of door:	3 - 7mm
Cup hole distance:	45mm/48mm/52mm








### CH-I013

Material:	Cold-rolled Steel
Finish:	Nickel
Opening degree:	90°
Diameter of hinge cup:	35mm
Depth of hinge cup:	11.5mm
Range for door thickness:	14 - 20mm
Dimension of door:	3 - 7mm
Cup hole distance:	45mm/48mm/52mm





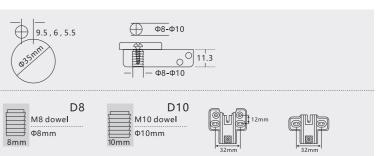




## CH-I011

Material:	Cold-rolled Steel
Finish:	Nickel
Opening degree:	135°
Diameter of hinge cup:	35mm
Depth of hinge cup:	11.5mm
Range for door thickness:	14 - 20mm
Dimension of door:	3 - 7mm
Cup hole distance:	45mm/48mm/52mm






#### 175° CORNER HINGE


FORMOR

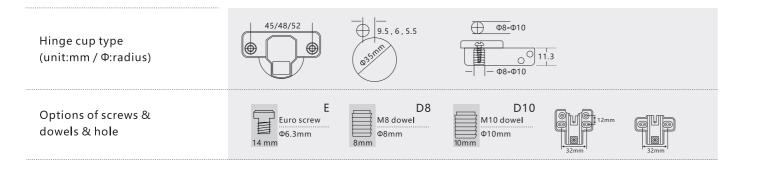
#### 165° CORNER HINGE



### CH-1026

Material:	Cold-rolled Steel
Finish:	Nickel
Opening degree:	175°
Diameter of hinge cup:	35mm
Depth of hinge cup:	11.5mm
Range for door thickness:	14 - 20mm
Dimension of door:	3 - 7mm
Cup hole distance:	45mm/48mm/52mm








Optional accessories

her.

# CH-1024

Material:	Cold-rolled Steel
Finish:	Nickel
Opening degree:	175°
Diameter of hinge cup:	35mm
Depth of hinge cup:	11.5mm
Range for door thickness:	14 - 20mm
Dimension of door:	3 - 7mm
Cup hole distance:	45mm/48mm/52mm





Options of screws & dowels & hole Euro screw Φ6.3mm



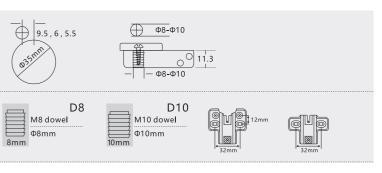




## CH-I210

Material:	Cold-rolled Steel
Finish:	Nickel
Opening degree:	165°
Diameter of hinge cup:	35mm
Depth of hinge cup:	11.5mm
Range for door thickness:	14 - 20mm
Dimension of door:	3 - 7mm
Cup hole distance:	45mm/48mm/52mm





### CH-1209

Material:	Cold-rolled Steel
Finish:	Nickel
Opening degree:	165°
Diameter of hinge cup:	35mm
Depth of hinge cup:	11.5mm
Range for door thickness:	14 - 20mm
Dimension of door:	3 - 7mm
Cup hole distance:	45mm/48mm/52mm







#### AMERICAN CONCEALED HINGE

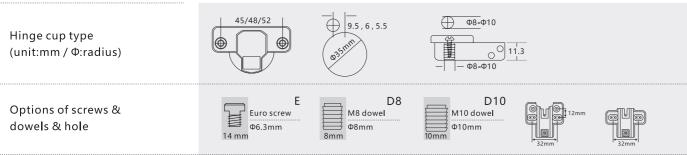
FORMOR

#### AMERICAN SOFT CLOSING CONCEALED HINGE



### **CH-F001**

Material:	Cold-rolled Steel
Finish:	Nickel
Opening degree:	105°
Diameter of hinge cup:	35mm
Depth of hinge cup:	11.5mm
Range for door thickness:	7 - 10mm
Dimension of door:	3 - 7mm
Cup hole distance:	45/48/52mm



**CH-F002** 

### **CH-F004**

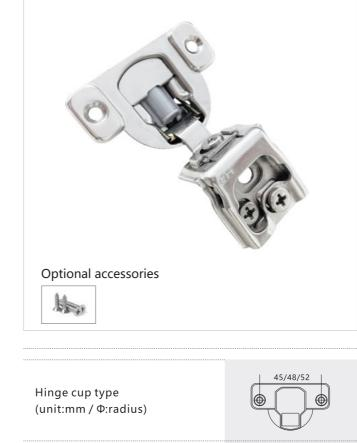


Full-overlay



Full-overlay





Options of screws & dowels & hole

Е Euro screw  $\Phi 6.3 mm$ 14 mm

#### **CH-L202**



### **CH-L203**





**CH-F003** 





Half-overlay



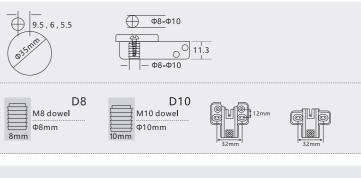




### **CH-L201**

Material:	Cold-rolled Steel
Finish:	Nickel
Opening degree:	105°
Diameter of hinge cup:	35mm
Depth of hinge cup:	11.5mm
Range for door thickness:	1-1/4"
Dimension of door:	3 - 7mm
Cup hole distance:	45mm





#### ONE WAY SOFT CLOSING HINGE (FOR ALUMINIUM FRAME)

### FORMOR

#### 40MM CUP SOFT CLOSING HINGE



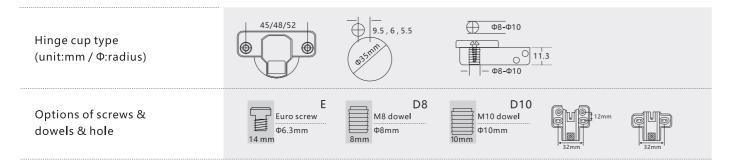
**Optional accessories** 


A and

### **CH-J202**

Material:	Cold-rolled Steel
Finish:	Nickel
Opening degree:	105°
Drilling dimension on aluminum frame hinge head: 28mm	
Depth of hinge cup:	10.5mm
Range or width of aluminum frame:	19 - 24mm
Dimension of door:	3 - 7mm



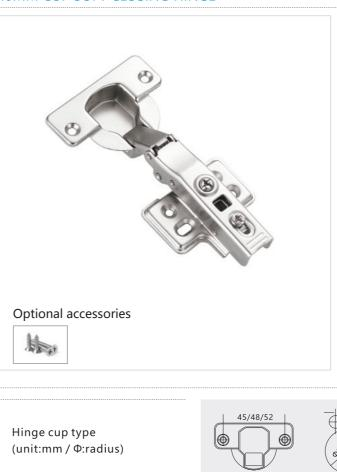




## CH-J201

Material:	Cold-rolled Steel
Finish:	Nickel
Opening degree:	105°
Drilling dimension on aluminum frar	ne hinge head: 28mm
Depth of hinge cup:	10.5mm
Range or width of aluminum frame:	19 - 24mm
Dimension of door:	3 - 7mm





Options of screws & dowels & hole







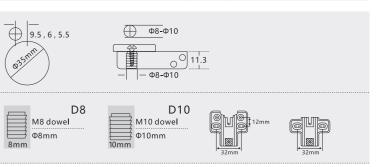
### CH-G002

Material:	Cold-rolled Steel
Finish:	Nickel
Opening degree:	105°
Diameter of hinge cup:	40mm
Depth of hinge cup:	12.5mm
Range for door thickness:	20 - 28mm
Dimension of door:	3 - 7mm
Cup hole distance:	52mm









### CH-G001

Material:	Cold-rolled Steel
Finish:	Nickel
Opening degree:	105°
Diameter of hinge cup:	40mm
Depth of hinge cup:	12.5mm
Range for door thickness:	20 - 28mm
Dimension of door:	3 - 7mm
Cup hole distance:	52mm

